Main Building: Total Exterior Area Above Grade 4020.17 sq ft

HALL

DN

OPEN

2nd Floor

UF







WIC 6'11" x 9'3"

64 sq ft

DN

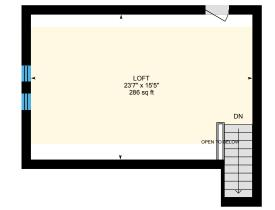
•

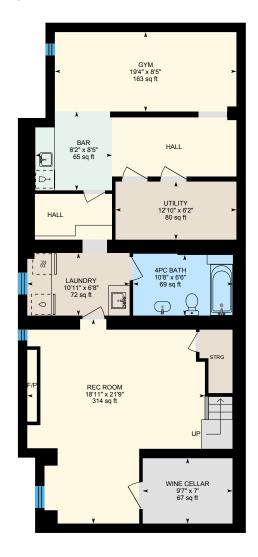
•=

White regions are excluded from total floor area in iGUIDE floor plans. All room dimensions and floor areas must be considered approximate and are subject to independent verification.



Main Building: Total Exterior Area Above Grade 4020.17 sq ft







Basement (Below Grade) Exterior Area 1260.00 sq ft Z

4th Floor

Exterior Area 398.63 sq ft

0

Г

5

10 ■ ft

PREPARED: 2023/11/30



Main Floor Exterior Area 1156.77 sq ft Interior Area 1017.70 sq ft



PREPARED: 2023/11/30



0

4

8

ft

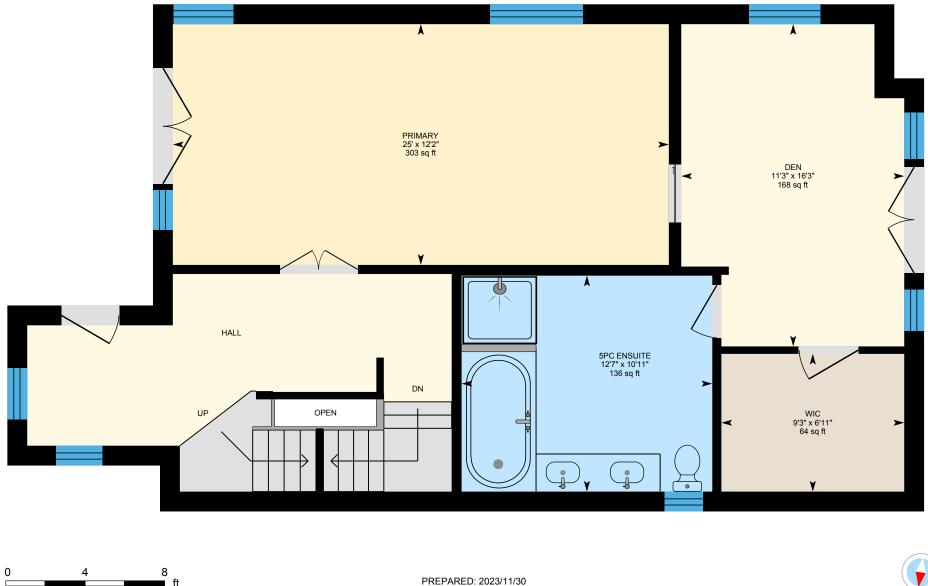
2nd Floor Exterior Area 1429.43 sq ft Interior Area 1264.36 sq ft Excluded Area 32.65 sq ft



White regions are excluded from total floor area in iGUIDE floor plans. All room dimensions and floor areas must be considered approximate and are subject to independent verification.

⊡iGUIDE

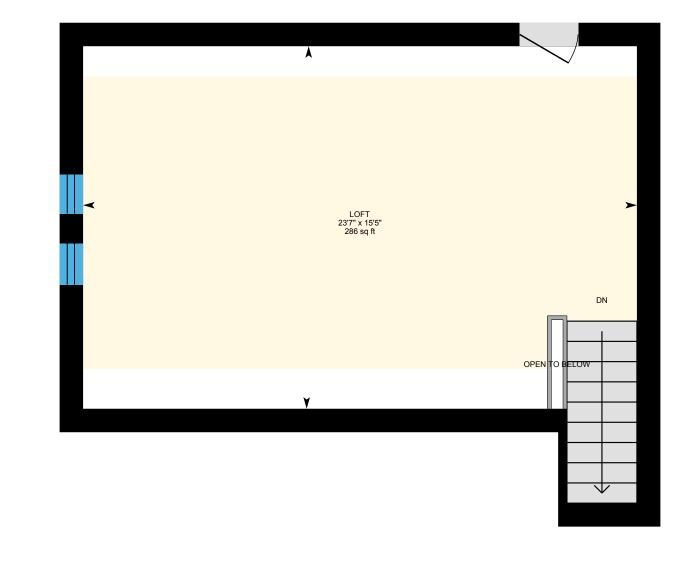
**3rd Floor** Exterior Area 1035.34 sq ft Interior Area 898.12 sq ft Excluded Area 7.05 sq ft





White regions are excluded from total floor area in iGUIDE floor plans. All room dimensions and floor areas must be considered approximate and are subject to independent verification.

4th Floor Exterior Area 398.63 sq ft Interior Area 310.09 sq ft Excluded Area 66.00 sq ft





PREPARED: 2023/11/30



White regions are excluded from total floor area in iGUIDE floor plans. All room dimensions and floor areas must be considered approximate and are subject to independent verification.

